

Ordering through the Learning With Technology (LWT) portal is a simple process: Step 1

Go to the school order portal - https://ashs.orderportal.com.au/.

Step 2

Choose one of the following:

More Information

This link contains general information about windows devices in the classroom. It will give you options to continue to Buy Now or Buy with Finance.

Buy Now

Choose this to pay with Credit Card, Paypal or Bpay. You can also place an order and pay later.

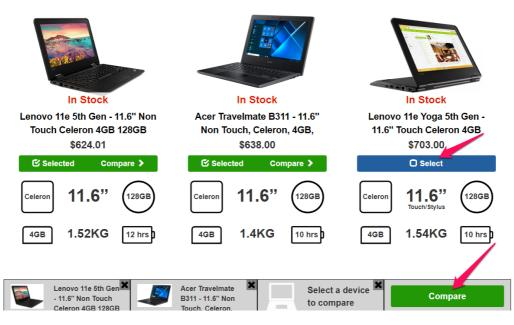
Buy with Finance

Choose this to pay with 36 Months interest free terms.

Step 3

You can pick up to three models at a time to compare specifications.





Step 4

Select your preferred device.

Step 5

Warranty: All devices come with 3 year Onsite Warranty. This means that warranty jobs are logged by Aldridge's IT staff with LWT who organize certified repairers to come to the school to repair the device, usually within 1-2 days.

Accidental Damage Insurance (ADP): ADP is optional, but recommended. It protects you against the unexpected. Price and conditions on ADP differ between devices.



Step 6

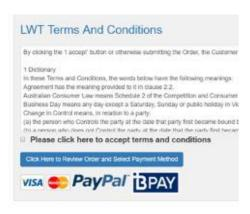
Select any optional extras you'd like then click continue.

Step 7

Fill in your order information.

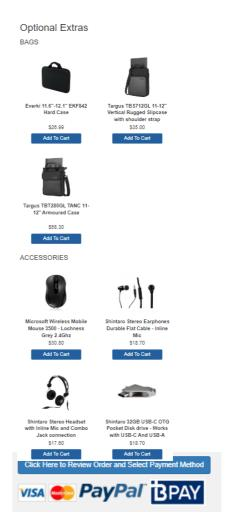
Step 8

Accept the terms and conditions and click "Click here to review your order and select a payment method."



Step 9

Choose a payment method and complete your payment.



You will receive an email with confirmation of your order, and we will proceed to deliver your unit via Australia Post as quickly as possible.

If you have any questions during the order process, please call us on 1300 839 605 or email sales@lwt.com.au.